

The Embedded I/O Company

TIP111 Motion Controller using absolute Encoder (SSI)

Application Information

The TIP111 family are IndustryPack[®] compatible modules for motion control applications using absolute encoder with a serial interface (SSI) as position feedback.

There are two versions available: The TIP111-1x is the implementation of a one axis controller and the TIP111-2x offers a two axes controller on a single size IP. The transition module TIP111-TM-xx is required for the signal conditioning and optional galvanically isolation of the various input and output signals.



The position feedback is provided by an absolute encoder with a synchronous serial interface (SSI) and a corresponding 32 bit shift register at the IP. The level of the encoder signals can be TTL or RS422. Optionally the encoder signals can be isolated on the transition module by high speed optocoupler. The TIP111 can handle data stream which are encoded in Binary or in Gray Code.

Two isolated 24V DC digital inputs have limit switch functionality. Each of these inputs drives a floating optocoupler output as hardware feedback. These outputs can be used to disable the power on the motor power amplifier, dependent on the actual direction. Two additional isolated 24V digital inputs are for free use by the software, for example as emergency stop input. A floating optical output can be controlled by software, for example as enable signal for the motor power amplifier.

A 16 bit digital to analog converter (DAC) produces a +/-10V controller output signal which can be used as speed or torque source for the power amplifier of the motor drive system. A galvanically isolation of this signal with the help of an isolation amplifier will be supplied as a transition module option. A 12 bit analog to digital converter (ADC) with a configurable input voltage range is also available.



For First-Time-Buyers the Engineering Documentation TIP111-ED is recommended. The Engineering Documentation includes TIP111-DOC, schematics and data sheets of TIP111 and TIP111-TM.

Software support (TIP111-SW-xx) is available for different operating systems.

Technical Information

TIP111

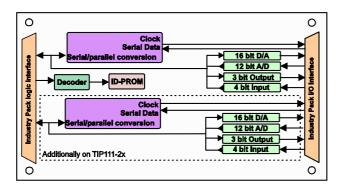
- **O** Interface according to IndustryPack specification
- O Identification-PROM supports auto-configuration
- O Single Size IndustryPack
- Synchronous serial interface (SSI), programmable word length up to 32 bit
- 16 bit D/Å converter per axis with +/- 10V output signal to control servo amplifier
- 12 bit A/D converter per axis with adjustable input voltage range e.g. for connection of a joystick
- O 4 inputs per axis for limit switches, emergency stop
- 3 outputs per axis for control of axis enable and current limiting

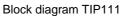
TIP111-TM

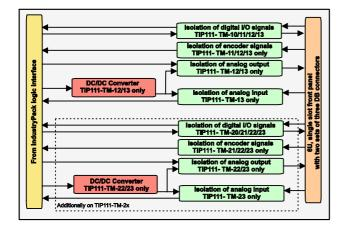
- O 50 pin flat cable connection to TIP111
- Signal distribution by three DB connectors per axis in a 6U / 1 slot front panel
- O Encoder interface directly to RS422 or TTL level
- Signal conditioning for all signals possible:
 - Isolation of all digital 24V I/O signals
 - Isolation of encoder signals
 - Isolation of analog output
 - Isolation of analog input

TEWS TECHNOLOGIES GmbH keeps the right to change technical specification without further notice. All trademarks mentioned are property of their respective owners.









Block diagram TIP111-TM-xx

Order Information

		_	
None	ROHS	Comn	liant
		Comp	nun

None Rons Compli	lant
TIP111-10	One Axis Absolute (SSI) Motion Controller
TIP111-11	As TIP111-10 but includes run-time- licence for TIP111-SW-x2
TIP111-20	Two Axes Absolute (SSI) Motion Controller
TIP111-21	As TIP111-20 but includes run-time- licence for TIP111-SW-x2
TIP111-TM-10	Transition Module for TIP111-1x, provides isolation of all 24V digital I/O signals
TIP111-TM-11	As TIP111-TM-10 but add. isolation of encoder
TIP111-TM-12	As TIP111-TM-10 but add. isolation of encoder and analog output
TIP111-TM-13	As TIP111-TM-10 but add. isolation of encoder and analog input and output
TIP111-TM-20	Transition Module for TIP111-2x, provides isolation of all 24V digital I/O signals
TIP111-TM-21	As TIP111-TM-20 but add. isolation of encoder
TIP111-TM-22	As TIP111-TM-20 but add. isolation of encoder and analog output
TIP111-TM-23	As TIP111-TM-20 but add. isolation of encoder and analog input and output
Documentation	
TIP111-DOC	User Manual (TIP111 and TIP111- TM)
TIP111-ED	Engineering Documentation, includes TIP111-DOC
Software	
TIP111-SW-25	Integrity Software Support
TIP111-SW-42	VxWorks Software Support
-	(Legacy and VxBus-Enabled Software Support)
TIP111-SW-65	Windows XP/XPE/2000 Software Support
TIP111-SW-72	LynxOS Software Support
TIP111-SW-82	LiNUX Software Support
TIP111-SW-95	QNX 6 Software Support

For other operating systems please contact TEWS.

TEWS TECHNOLOGIES GmbH keeps the right to change technical specification without further notice. All trademarks mentioned are property of their respective owners.

10/2009